### 3<sup>rd</sup> Grade Student eLearning Activities Log Day 9

Student Name	Grade
Teacher	

Complete your selected activity per subject and have your parent/guardian sign it. You can use a device for the online activities <u>or</u> complete the hard copy activities. Students must participate in the eLearning activities to be counted as in attendance for the eLearning days. Submit form to your homeroom teacher the day after the eLearning day. Together the activities should take about 5 hours to complete.

### Day 9

Language Arts	Math	Social Studies	Science	Specials
Engage in Reading activities	Engage in Math activities	Complete the activities based on	Read "Water Cycle: From the Sky to	PE:
with RazKids, Lexia, or Imagine	using Imagine Math via	the reading "Buffalo Soldiers"	the Land and Back Again". Then	Exercise along with this video:
Espanol accessed via Clever.	Clever.		label the diagram of the water	Batman Workout: Part 2
(www.clever.com/in/maywood			cycle in the blanks on the image.	https://www.youtube.com/watch?v=6QEVmcgkWM
<u>89)</u>				<u>A</u>
				Create an 8 step dance using Dance Party dance
				cards.
Wonders/				Music:
Maravillas	OR			Dance and sing along to a favorite song.
Activities				
Read a story. Describe the	Complete Math handouts -	Complete the activities based on	Read "Water Cycle: From the Sky to	Art:
setting to the story and explain	Standards Practice CC.3.MD.1	the reading "Buffalo Soldiers"	the Land and Back Again". Then	Draw a picture of you playing your favorite game.
why it is important to the story.	and return them to school		label the diagram of the water	Use crayons, markers, or pencils.
Draw a picture to go with your			cycle in the blanks on the image.	
writing.				

Parent Signature	Date

### Registro de actividades de aprendizaje electrónico para estudiantes Día 9: Grado 3

Nomber	_Grado
Maestro/a	

Complete su actividad seleccionada por materia y haga que sus padres / tutores la firmen. Puede usar un aparato electronico para las actividades en línea o completar las actividades en papel. Los estudiantes deben participar en las actividades de eLearning para ser contados como presentes durante los días de eLearning. Envíe el formulario a su maestro de aula el día después del día de eLearning. Las actividades deben tomar alrededor de 5 horas para completarse.

### Dia 3

Language Arts	Math	Social Studies	Science	Specials
Engage in Reading activities with	Engage in Math	Complete the activities based on	Read "Water Cycle: From the Sky to the	PE:
RazKids, Lexia, or Imagine Espanol	activities using	the reading "Buffalo Soldiers"	Land and Back Again". Then label the	Exercise along with this video:
accessed via Clever.	Imagine Math via		diagram of the water cycle in the blanks	Batman Workout: Part 2
(www.clever.com/in/maywood89)	Clever <u>or</u> write 4 word		on the image.	https://www.youtube.com/watch?v=6QEVmcgkW
	problems.			MA
				Create an 8 step dance using Dance Party dance
				cards.
Wonders/				Music:
Maravillas				Dance and sing along to a favorite song.
Activities				
Read a story. Describe the setting	Complete Math	Complete the activities based on	Read "Water Cycle: From the Sky to the	Art:
to the story and explain why it is	handout - Standards	the reading "Buffalo Soldiers"	Land and Back Again". Then label the	Draw a picture of you playing your favorite game.
important to the story. Draw a	Practice CC.3.MD.1		diagram of the water cycle in the blanks	Use crayons, markers, or pencils.
picture to go with your writing.	and return them to		on the image.	
	school.			


Firma de Padres	Fecha

# **Letter and Word Spacing Space Between Letters**


- not too close
- not too far apart
- space of a pencil point between letters

### **Space Between Words**

- not too close
- space of a pencil between words



notlikethis



Copyright @ The McGraw-Hill Companies, Inc.

Name \_\_\_\_\_

When two small words are put together to make one bigger word, the new word is a compound word.

hair + dresser = hairdresser

A. Draw a line between a word in the first column and a word in the second column to create five compound words. Use a dictionary if you need help with the word meanings. Write the compound words you made.

- 1. grand where 2. every town 3. book mother 4. story shelves 5. home teller
- B. Circle the compound words in the sentences below.
- **6.** His grandfather showed him how to walk softly through the woods.
- 7. Joseph also spent time working in his grandparents' store.
- 8. Sometimes he made a mistake.
- 9. "Whatever you want to do, you should do it."



jueves semana 26

1. Encierra en un círculo la palabra incorrecta.

Pilar dice: —Me gustan mucho más las canchas de básquet bol.

2. ¿Qué pronombre podría reemplazar a las palabras subrayadas?

Ella y sus amigos juegan mucho allí.

- a) ellos
- b) eso
- c) él
- 3. Escribe en el espacio provisto la forma comparativa del adjetivo *ocupada*.

Ella permanece lejos de la cancha \_\_\_\_\_.

4. Agrega la puntuación que falta.

No quiero tropezar con la gente dice Pilar.

5. Arregla la oración.

ella sempre se siente felis cuando están afuera.



jueves semana 26

1. Encierra en un círculo la palabra incorrecta.

Pilar dice: —Me gustan mucho más las canchas de básquet bol.

2. ¿Qué pronombre podría reemplazar a las palabras subrayadas?

Ella y sus amigos juegan mucho allí.

- a) ellos
- b) eso
- c) él
- 3. Escribe en el espacio provisto la forma comparativa del adjetivo ocupada.

Ella permanece lejos de la cancha \_\_\_\_\_


4. Agrega la puntuación que falta.


No quiero tropezar con la gente dice Pilar.

5. Arregla la oración.

ella sempre se siente felis cuando están afuera.

Dobla la hoja por la línea de puntos. Escribe las palabras en los espacios en blanco a medida que se leen en voz alta. Cuando termines. abre la hoja y usa la lista que está a la derecha para corregir los errores ortográficos.






8. \_\_\_\_\_\_ 8. hipocampo

9. \_\_\_\_\_\_ 9. hospedar

14. \_\_\_\_\_ 14. humilde



Palabras de repaso

10	 
11	 x

12			
40			
13			

15			

16	
17	

18		<b>18.</b> hebilla
Palabras difíciles	19.	<b>19.</b> hipodér

20. \_\_\_\_\_

16	<b>16.</b> hamaca
17.	<b>17.</b> búho

 19. hipodérmico

2. hipogrifo

10. hidrología

11. hospitalario

12. hospitalizar

13. hidratar

15. huevera

20. hidrógen
--------------

Escribe las palabras de ortografía en la columna que corresponda.

hidratar

### Palabras con hue

1. \_\_\_\_\_

hospitalario hospitalizar

2. \_\_\_\_\_

### Palabras con hosp

- 3. \_\_\_\_\_
- 5. \_\_\_\_\_

### Palabras con hidr

- 8. \_\_\_\_\_

### Palabras con hui

humilde

huevera

10. \_\_\_\_\_

### Palabras con hum

- 11. \_\_\_\_\_
- 12. \_\_\_\_\_
- 13. \_\_\_\_\_

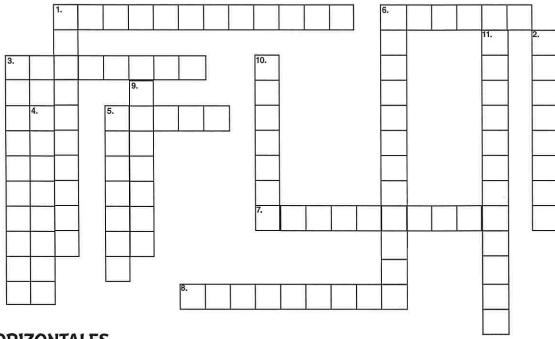
### Palabras con hipo

- 14. \_\_\_\_\_
- 15. \_\_\_\_\_

15. digno de ser hospedado \_\_\_\_\_

N	0	m	b	re

hipogrifo hospedable hidroterapia humeante húmedo huemul hipocampo hospedar hidrología huida hospitalario hospitalizar humilde hidratar huevera



### HORIZONTALES

- 1. Me aconsejaron hacer
- 3. Quiero \_\_\_\_\_ mi piel.
- 5. El villano debió emprender la
- 6. Planté los brotes en la
- 7. En el acuario vi un \_\_\_\_\_\_.
- 8. El \_\_\_\_\_ es un animal fabuloso.

### **VERTICALES**

- 1. Marcos estudia \_\_\_\_\_\_
- 2. El tazón estaba \_\_\_\_\_

- 4. Si es digno de ser hospedado es
- 5. Nosotros te podemos
- 7. Guarda los huevos en la
- 8. Mi tío es muy \_\_\_\_\_ .
- 9. La casa de mi abuela es
- 10. Este pañuelo está \_\_\_\_\_.
- 11. Mi abuelo se tuvo que

**CC.3.MD.1** Tell and write time to the nearest minute and measure time intervals in minutes. Solve word problems involving addition and subtraction of time intervals in minutes.

 The clock shows the time Ruth leaves for soccer practice after school.



What time is shown on the clock?

- **A** 2:10 A.M.
- **B** 4:09 A.M.
- **c** 10:09 A.M.
- **b** 4:09 P.M.
- The clock shows the time Ms. Garcia's alarm clock goes off every morning.



What time is shown on the clock?

- A twenty minutes before six
- **B** quarter past six
- c twenty minutes past six
- half past six
- 3. Margie's parents drove her to the shopping mall. They left the house at 4:10 P.M. and arrived 30 minutes later.



What time did they arrive at the shopping mall?

**4.** Students at Keystone Elementary School are dismissed at the time shown on the clock each afternoon.



What time is shown on the clock?

- A 1:45 P.M.
- **B** 2:15 P.M.
- c 2:30 P.M.
- **D** 2:45 P.M.
- **5.** Gino and his parents drove to his grandparents' house. They started the trip at 7:37 and arrived at the time shown on the clock.



How long did the trip take?

- A 1 hour 53 minutes
- B 2 hours 23 minutes
- c 2 hours 53 minutes
- **D** 3 hours 23 minutes
- **6.** Martin's guitar lesson starts at 2:30 P.M. and lasts one hour.



What time does his lesson end?

- 7. The science center is showing a movie. It begins at 6:30 P.M. and lasts for 1 hour 27 minutes. Which shows the time the movie will end?
  - A 6:57 P.M.
  - в 7:27 Р.М.
  - c 7:45 P.M.
  - **p** 7:57 P.M.
- **8.** What time will it be forty-eight minutes after 1:10?
  - A 1:18
  - в 1:58
  - c 2:18
  - **p** 2:58
- 9. Loretta timed how long it took her to walk to school. She started walking at 7:40 A.M. and reached the school 13 minutes later.



What time did she arrive at school?

**10.** Saturday was the Family Day Festival at the recreation center.

The chart shows how long some of the festival activities lasted.

Activity	Length of Time
Life Size Chess Game	30 minutes
Relay Races	1 hour 15 minutes
Sand Castle Contest	1 hour
Paint a Family Flag	45 minutes
Hula Hoop Contest	15 minutes

The clocks show the times the Reynolds family arrived at the festival and when they left.






The family chose two activities that took the entire time they were at the festival. Which activities did they do?

- A Life Size Chess Game and Paint a Family Flag
- Relay Races and Paint a Family Flag
- c Sand Castle Contest and Hula Hoop Contest
- Sand Castle Contest and Relay Races

**Before Reading** After Reading S K W What I still want to know What I know What I want to know What I learned

The Buffalo Soldiers • Level T • 1


Instructions: List an important event in the history of the Buffalo Soldiers in each box in order.



Name	
1 401110	




Instructions: Choose the correct verb for each sentence from the parentheses and write the word on the line.



- 1 Former soldiers, former slaves, and other black men \_\_\_\_\_ (joins, joined)
- ② Although the Civil War ended slavery, black people still \_\_\_\_ discrimination. (faced, faces)
- \_\_\_\_ banks and stagecoaches. (3) Outlaws often \_\_\_\_\_ (robbed, robs)
- \_ Native Americans off the lands. (4) The United States \_\_\_\_\_ (pushing, pushed)
- (keep, keeps) its promise. (5) The government did not \_\_\_

Instructions: Choose the correct verb for each sentence from the parentheses and write the word on the line.



- 6 Some tribes began \_\_\_\_\_ soldiers and settlers to take back the land. (attacked, attacking)
- The name Buffalo Soldiers. (earns, earned)
- The Buffalo Soldiers \_\_\_\_\_\_ in the Spanish-American War. (fights, fought)
- 10 Many white soldiers and officers didn't \_\_\_\_\_\_ black soldiers should serve in the army. (thinks, think)

The Buffalo Soldiers • Level T • 4

**Instructions:** Match words from the left-hand column with words from the right-hand column to create compound words from *The Buffalo Soldiers*. Then, write the compound words you created on the lines at the bottom of the page.


	park	Americans	
	Buffalo	War	
	sun	hills	
	national	States	
	peace	west	
	Great	laws	
	sand	Army	
	Northern	rise	
	Native	Plains	
	United	Union	
	U.S.	coach	
	out	time	
	Civil	Soldiers	
	South	rangers	
	stage	parks	
H <del></del>			
A		_	
		_	

### Water Cycle:

## From the Sky to the Land and Back Again

Follow the path of the water. Read the paragraph and fill in the blanks in the image.

All over the world **precipitation** falls from the clouds as rain, snow or hail. In mountainous areas with snow when the weather warms up **snowmelt** runs down toward sea level. As the **runoff** reaches lower elevations it can end up in lakes, rivers eventually leading to the ocean, or filter down to **groundwater**. Subsurface, or ground, water can stay below ground for a very long time in large aquifers. Sunlight heats up the earth's surface and draws water out into the atmosphere; this process is called **evaporation**. It even draws water from plants! This is called **transpiration**. In the sky, clouds are created through **condensation** of water vapor, continuing the water cycle.



If you want to learn about the rain fall in your area you can try creating your own rain gage at home. Over time you can start to see patterns in your local rain fall.



### ACTIVE AT HOME



### THE DANCE PARTY

### **ACTIVITY GOALS**

 I will demonstrate cooperation and positive communication while creating a group dance.

### **ACTIVITY SET-UP & PROCEDURE**

### Equipment:


- Dance Cards
- · Upbeat, fun music and music player

#### Set-Up:

- Create a safe space large enough to dance with friends.
- 2. Get your music ready!

### TEACHING TIPS

- Stay Inside Boundaries
- Blindfolds are Optional
- Think Safety First



#### **Activity Procedures:**

- 1. It's time for a dance party!!! You're going to make this party ROCK by creating your very own dance.
- 2. You'll create a dance for 8 counts (beats) using the Dance Card to give you movement ideas.
- 3. Now it's time to practice! Start the music and let everyone perform their dance moves at the same time!
- **4.** Then, let's put our moves together. First, your friend will perform her/his dance for 8 counts. Next, you'll take a turn and perform yours. Continue through all of your friends' moves.
- 5. Next, teach each other your dance moves, put them in a sequence and then complete the entire dance all together! Keep the music pumping and dance!

#### Tips:

Practice counting 8 beats by clapping and counting to aloud to the music. Next, jump up and down while
counting aloud to the music. Finally, jump up and down for 8 counts, clap for 8 counts, and then repeat
until everyone understands how to count 8 beats of music.



Healthy Lifestyle: Remember to eat at least 5 portions of fruit and veggies every day! It's easier than it sounds. Why not slice some banana over your breakfast cereal or reach for a piece of fresh fruit for your mid-morning snack?! Keep in mind, unsweetened 100% fruit juice, vegetable juice, and smoothies can only count as 1 of your 5 servings each day. For example, if you have 2 glasses of fruit juice and a glass of vegetable juice, that still only counts as 1 serving of fruit and veggies. Limit the amount of juice you drink; eat fresh fruits and drink water instead.

**OPENPhysEd.org** 



# ACTIVE AT HOME



DANCE PARTY CARDS

Robot	Basketball
Dance	Dance
Football End Zone Dance	Superhero Dance
Grasshopper Dance	Soccer Dance
Tiptoe	Super Cardio
Dance	Dance