Kindergarten Student eLearning Activities Log Day 3

Student Name	Grade		
Teacher			

Complete your selected activity per subject and have your parent/guardian sign it. You can use a device for the online activities <u>or</u> complete the hard copy activities. Students must participate in the eLearning activities to be counted as in attendance for the eLearning days. Submit form to your homeroom teacher the day after the eLearning day. Together the activities should take about 5 hours to complete.


Language Arts	Math	Social Studies	Science	Specials
Engage in Reading	Engage in Math	Read "Machines at Home" on RAZ	Read "What Flies in the Sky" on	<u>PE:</u>
activities with RazKids,	activities using	kids via Clever and then complete	RAZ Kids and then complete the	Exercise along with this video:
Lexia, or Imagine	Imagine Math via	the online quiz.	online quiz.	Avengers Workout
Espanol accessed via	Clever <u>or</u> write 4			https://www.youtube.com/watch?v=j
Clever.	word problems.	Write about a machine you have at	Write about one thing that flies	<u>yWyBern6q4</u>
(www.clever.com/in/ma		home and draw a picture.	in the sky. Draw a picture of it.	
<u>ywood89)</u>				Practice throwing and catching a ball.
				Music:
Read a story and draw a				Dance and sing along to a favorite
picture of your favorite				song.
part. Write a sentence	Complete Math	Read "Machines at Home" on RAZ	Read "What Flies in the Sky" on	Art:
about your picture.	handout - Standard	Kids and then retell the story to a	RAZ Kids and then retell the	Choose an object that's important
Wonders/Maravillas	Practice CC.K.CC.5	family member.	story to a family member.	to you (ex: stuffed animal,
Activities	and return them to			trophy/award, toy, etc.) and draw
	school.	Write about a machine you have at	Write about one thing that flies	it. Use crayons, markers, or pencils.
		home and draw a picture.	in the sky. Draw a picture of it.	

Day 3

Parent Signature_____

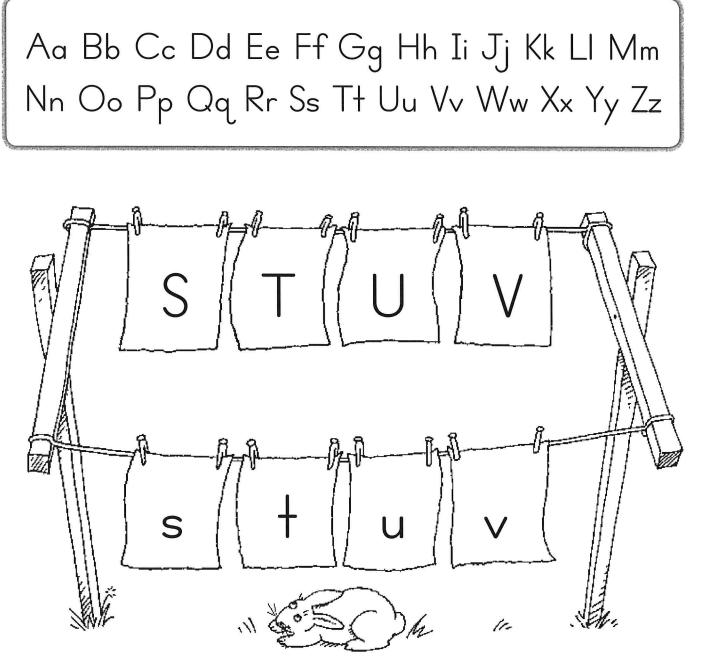
Date






Copyright © McGraw-Hill Education

Respond to the Big Book: *Animals in the Park: An ABC Book* Name the animals. Then draw another animal from the story.



Letter Recognition: Ss, Tt, Uu, Vv Name each letter. Draw a line to connect the capital and lowercase forms of the same letter.




High-Frequency Words: I, can

Read the sentences: *I can dance. I can mix. I can ride. I can play.* Then circle the picture that shows something that you can do.


CC.K.CC.5 Count to answer "how many?" questions about as many as 20 things arranged in a line, a rectangular array, or a circle, or as many as 10 things in a scattered configuration; given a number from I-20, count out that many objects.

Ò		
A TON TON TON		
<u>3</u>		

DIRECTIONS I. Count the counters in each frame. Mark next to the frame that shows 6. 2. Count how many fish. Write the number. 3. Mark under the set that models the number at the beginning of the row.



DIRECTIONS 4. Count the cherries in each set. Mark under the set that models 7.
5. Count the hearts in each set. Mark under the set that models 10.
6. Count the butterflies in each set. Mark under the set that models 5.



www.readinga-z.com

Machines at Home

A Reading A-Z Level C Leveled Book • Word Count: 48





Visit www.readinga-z.com for thousands of books and materials.

Photo Credits:

Dage 7: 💿 Belinda Images/SuperStock; page 8: 🖸 Bob Daemmrich/The Image Works; page 9: 🖸 Juice Images/SuperStock; page 10: © Corbis Super RF/Alamy; page 4: © McPHOTOs/Blickwinkel/age fotostock; page 5: © PhotoAlto/SuperStock; page 6: © Tony Freeman/PhotoEdit; Front cover: © iStockphoto.com/Dean Mitchell; back cover: © iStockphoto.com/Sean Boggs; title page: © Exactostock/SuperStock; page 3:

© Blend Images/Alamy

Written by Keith and Sarah Kortemartin © Learning A-Z Level C Leveled Book Machines at Home

All rights reserved.

www.readinga-z.com

www.readinga-z.com

h-£

h−€

С

АЯО

Keaqing Recovery

Fountas & Pinnell

TEVEL C

Correlation

Written by Keith and Sarah Kortemartin



Machines at Home




We wash clothes with a washer.

3

4

O level • emoH te senidoeM

We use machines at home every day.






We freeze food with a freezer.

6

5

⊃ ləvə」 • əmoH ts zənidəsM






We make dinner with a stove.

D level • emoH ts senidosM

We make cake with a mixer.



8

L



We make milk shakes with a blender.

Clevel • Level Clevel C


What machines do you use every day?



10


What Flies in the Sky?

A Reading A–Z Level B Leveled Book Word Count: 49






Visit www.readinga-z.com for thousands of books and materials.



www.readinga-z.com

What Flies in the Sky?



Written by Edie Evans Illustrated by Jenny Kincade


www.readinga-z.com

What Flies in the Sky? Level B Leveled Book © Learning A–Z Written by Edie Evans Illustrated by Jenny Kincade

All rights reserved.

www.readinga-z.com

CorrelationLEVEL BFountas & PinnellBReading Recovery2DRA2




What flies in the sky?



A kite flies in the sky.



A bird flies in the sky.




A balloon flies in the sky.

5




A bee flies in the sky.



A rocket flies in the sky.

What Flies in the Sky? • Level B



A bat flies in the sky.



I wish I could fly in the sky!

9